UC Graduate Student Experience Survey 2020-21

Introduction and Survey Methodology

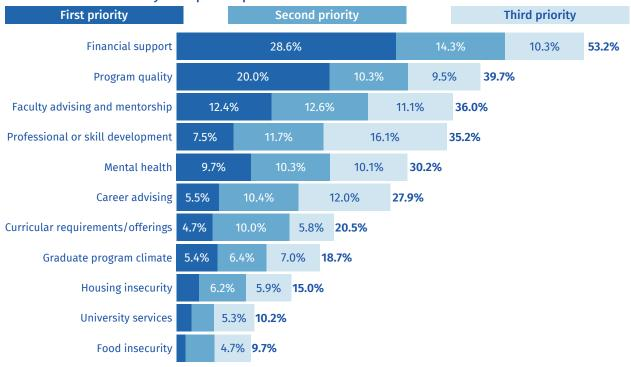
The following is a summary of UCR's highlights from the Spring 2021 University of California Graduate Student Experience Survey (UCGSES). Administered by the UC Office of the President, the survey covered topics ranging from academic experiences to program climate to well-being and satisfaction. A selection of responses to general-interest questions is provided here; additional items and details may be available on certain topics.

Conducted in April and May 2021, the survey achieved a 40% response rate (1,423 respondents) among UCR graduate students. All active students in all types of UCR graduate degree programs were invited to participate. In terms of both demographics and academic units, respondents were broadly representative of the spring 2021 UCR graduate student population as a whole (see the Respondent Profile section for additional detail).

Unless otherwise noted, the values shown for each question are based on all applicable responses to that question, excluding missing and non-applicable responses.

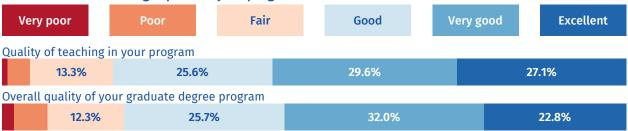
Graduate Students' Top Priorities

Which of the following would you most like the University to prioritize in regard to attention and resources? Please select your top three priorities.




Quality of Program, Faculty, and Curriculum

Please rate the following aspects of your program.

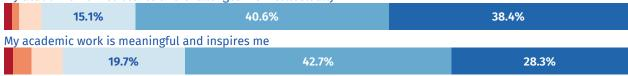


Please indicate how accurately the following statements describe the curriculum of your department/program.



Indicate your level of agreement or disagreement with each item by selecting the appropriate response.

My academic work stretches and challenges me intellectually



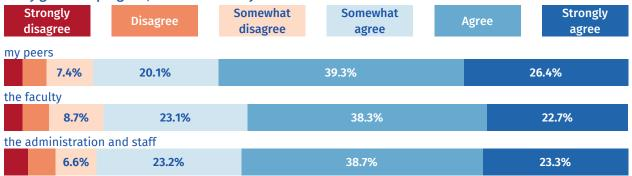
I'm satisfied with...

the support I received regarding my thesis/dissertation research

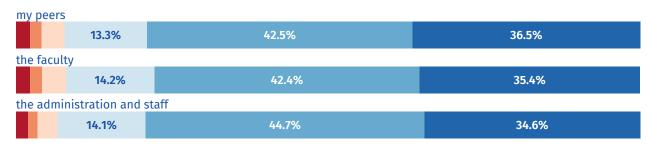
	6.7%	20.	2%	29.6%		34.5%				
the me	the mentorship and advising I receive in my program									
	7.7%	16.6	%	31	1.3%	35.7%				
the career support I receive in my program										
	7.8%	11.1%	23.89	6	29.2%	6	22.8%			

Program Climate

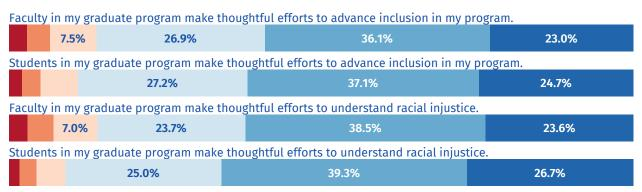
In my graduate program, I feel included by...



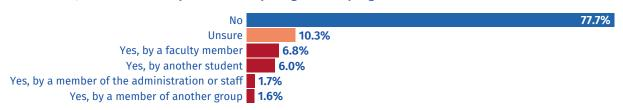
In my graduate program, my culture is respected by...



Indicate your agreement or disagreement with each item by selecting the appropriate response.

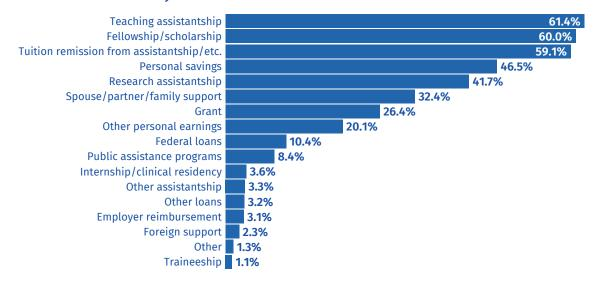


Over the past 12 months, have you been on the receiving end of a significant instance of bias, discrimination, or harassment by someone in your graduate program?

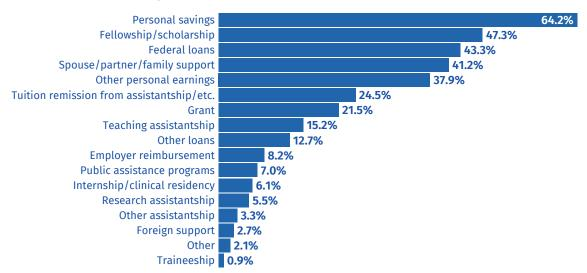


Financial Support

Ph.D. Students: Please indicate which of the following is a source of financial support for your graduate education this academic year.



Master's Students: Please indicate which of the following is a source of financial support for your graduate education this academic year.



Indicate your agreement or disagreement with each item by selecting the appropriate response.

Strongly disagree	Di	isagree	Somewhat disagree	Somewhat agree	Agree	Strongly agree				
<u>I'm confident</u>	I'm confident in my financial situation.									
11.0%	11.2%	16.7%		28.1%	25.0%	8.1%				
I can get by financially without having to cut back on too many of the things that are important to me.										
11.1%	14.0%		%	26.3%	26.1%	7.7%				

Well-Being and Satisfaction with University Resources

Indicate your agreement or disagreement with each item by selecting the appropriate response.

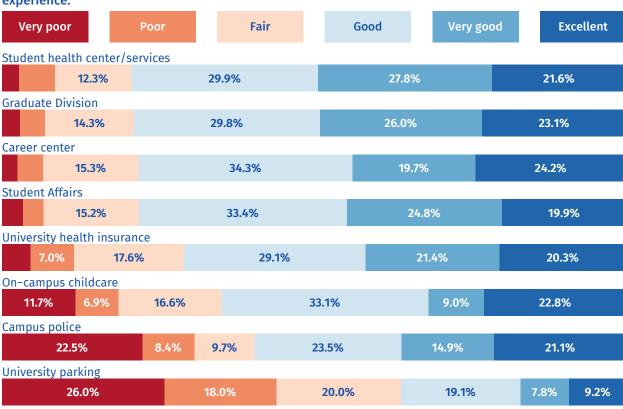
 I'm able to balance my work and family commitments

 8.3%
 15.3%
 31.3%
 30.9%
 8.9%

 My family feels supported in the campus community

 11.6%
 15.6%
 13.7%
 24.7%
 26.6%
 7.7%

Please rate (where applicable) the following services based on your most recent academic year's experience.



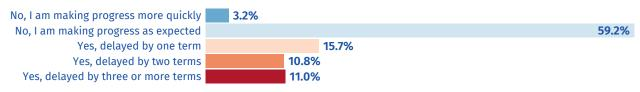
Career Plans

Please indicate your level of agreement or disagreement with each of the following statements.

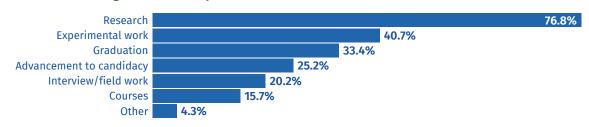
	ongly agree		Disagree		Somewhat disagree		Somewhat agree		Agree		Strongly agree
My pos	My post-graduation career will be in the same or similar field as my graduate studies										
	8.4% 28.7%				32.7%				25.1%		
I'm upl	I'm upbeat about my post-graduation career prospects										
	8.3%		12.8%		33.0%			26.5%			13.8%
I'm prepared for the job search process											
	11.1%		20.0%	6		3	1.5%	20.9%		%	10.7%

COVID-19 Remote Learning and Research

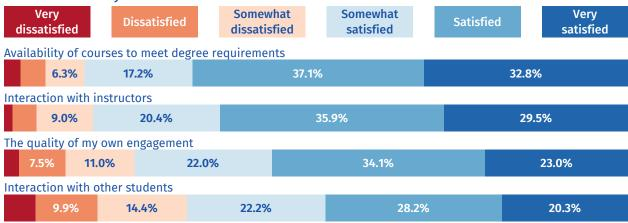
Has progress toward your degree completion been delayed due to the impacts of COVID-19?



If so, which of the following has been delayed?



How satisfied are you with each of the following aspects of your graduate coursework during the 2020–21 academic year?



How satisfied are you with each of the following aspects of research or creative work you engaged in during the 2020-21 academic year?

Opportunity to engage in research or creative work

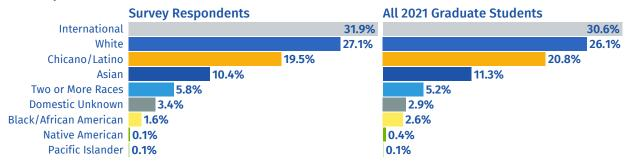
	10.0%	21.9%	35.0%	25.9%					
Access to resources needed for research or creative work									
6.29	% 10.1%	11.7% 18.8	% 31.6%	21.6%					

Have you had consistent access to each of the following during your time as a graduate or professional student at UCR during the 2020–21 academic year?

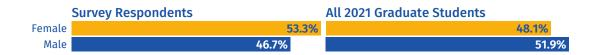
professional statement at our during the 2020 1. decadening year.									
	No			Yes					
A laptop/computer									
6.3%		93.7%							
Required computer soft	Required computer software								
15.0%		8	35.0%						
Course textbooks									
20.8%			79.2%						
High-speed internet									
20.9%			79.1%						
An appropriate study spa	ace								
29.5%			70.5%						
Learning support services I need (e.g., tutoring, assisted note-taking)									
34.7%		65.3%							
Library resources									
37.0%			63.0%						

Respondent Profile

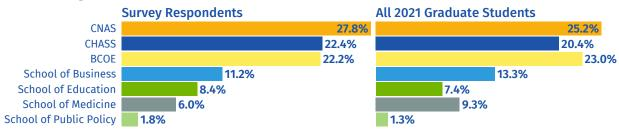
Ethnicity



Gender



School/College



Degree Objective

