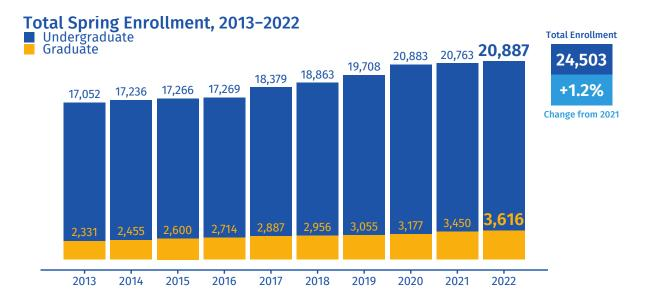
# Enrollment Overview — Spring 2022

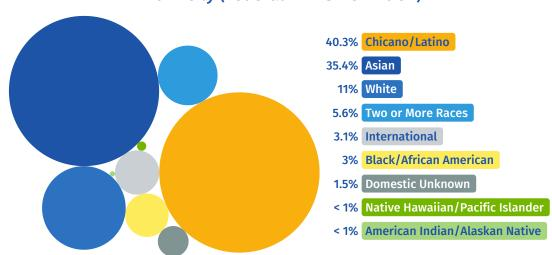


## **Undergraduate Demographics, Spring 2022**

#### **Low Income**

Low Income, 40.5%	Not Low Income, 59.5%
First Generation	
First Gen, 54.2%	Not First Gen, 45.8%
Gender	
Female, 52.0%	Male, 46.3%
Nonbinary or Other Identity, 0.9%	
Unknown, 0.8%	

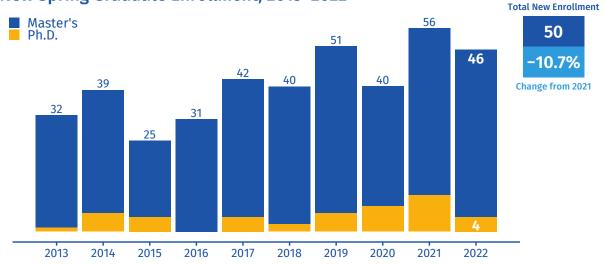
# **Ethnicity (Federal IPEDS Definition)**





# **VERSIDE** Enrollment Overview — Spring 2022 New Graduate Enrollment

## New Spring Graduate Enrollment, 2013-2022



**New Graduates by Program, Spring 2022** 

